

Results for the 1st Quarter of FY March 2024

August 1, 2023 BIPROGY Inc.



FYMar2024 Q1 Consolidated Performance Results

- ✓ Operating profit was driven up mainly by strong system services that covered an increase in SG&A costs.
- ✓ Orders for and order backlogs at system services and outsourcing took the lead in increasing the entire orders and order backlogs.

(Unit: Billion Yen)

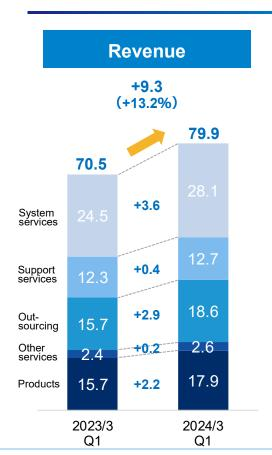
	FYMar2023 Q1 (Apr-Jun)	FYMar2024 Q1 (Apr-Jun)	Changes		
Revenue	70.5	79.9	+9.3	(+13.2%)	(Revenue)
Gross Profit	18.2	20.4	+2.2	(+11.9%)	System services and outsourcing drove up revenue.
SG&A Expenses	-13.5	-14.6	-1.2	(+8.7%)	(Operating Profit)
Other income and expenses	0.0	0.1	+0.0		Despite an increase in SG&A costs, operating profit was driven up based
Operating Profit	4.8	5.8	+1.1	(+22.0%)	upon strong gross profit enabled by robust performance of system
(Operating Margin)	(6.8%)	(7.3%)	(+0.5pt)		services and hardware.
Profit attributable to Owners of Parent	3.9	4.4	+0.4	(+11.4%)	(Profit attributable to Owners of Parent) Despite a decrease in finance income, profit was driven up by the strong
Adjusted Operating Profit*	4.8	5.8	+1.0	(+21.1%)	operating profit.
(Adjusted Operating Margin)	(6.8%)	(7.2%)	(+0.5pt)		
Orders	69.6	78.1	+8.5	(+12.3%)	(Orders and Order Backlogs) Orders and order backlogs increased compared with the same period of
Order Backlogs	250.7	272.1	+21.4	(+8.5%)	the previous fiscal year, due to the stable strength of system services
(Order backlogs in the current FY)	115.0	123.5	+8.5	(+7.4%)	and outsourcing. Order backlogs to be posted as revenue within the fiscal year steadily were accumulated, as well.

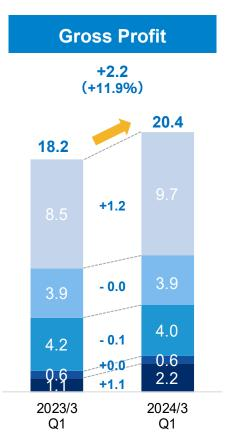
^{*}Adjusted operating profit is the result obtained after deducting SG&A expenses and cost of sales from revenue.

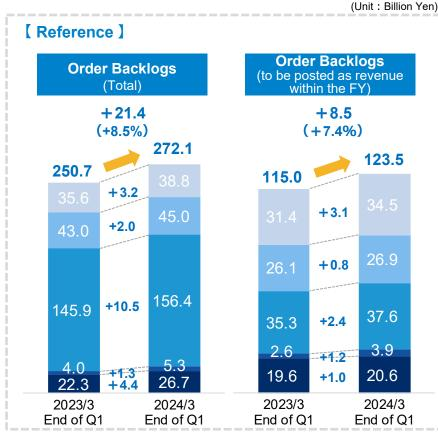


1

FYMar2024 Q1 Revenue and Gross Profit by Segment







FYMar2024 Q1 Outsourcing

(Revenue by Outsourcing)

(Unit: Billion Yen)	١
---------------------	---

	FYMar2023 Q1 (Apr-Jun)	FYMar2024 Q1 (Apr-Jun)	Changes
Entrusted operation-type	12.2	11.5	-0.7
Corporate DX-type	1.9	5.2	+3.2
(including revenue from selling cloud services provided by other companies)	0.0	2.1	+2.1
Service-based-type (business creation-type)	1.6	1.9	+0.4
Total revenue	15.7	18.6	+2.9

[Order Backlogs by Outsourcing]

(Unit: Billion Yen)

	FYMar2023 End of Q1	FYMar2024 End of Q1	Changes
Order backlogs	145.9	156.4	+10.5
(to be posted as revenue within the FY)	35.3	37.6	+2.4

(Corporate DX-type outsourcing)

- ✓ "OptBAE", use-type core-banking service for regional financial institutions, stably serves 11 shinkin banks. (Preparations for migration are being made for a financial institution.)
- ✓ The 'BankVision on Azure' began to work for its third bank in May 2023.
- There is an increase in the use of cloud-computing services provided by other companies for telecommuters.

(Service-based-type (business creation-type) outsourcing)

- 'DIGITAL'ATELIER' (EC platform service) began to serve sequentially for customers. The company receives many inquiries and thus aims to have new users more.
- Our businesses to deal with digital codes have been continuously strong.

Full-Year Performance Forecast for FYMar2024

- ▼ The Company has not revised the forecast values announced in the beginning of the fiscal year.
- ✓ The Company will revise the values as needed based upon the current environments about orders and business progress situations.

(Unit:Billion Yen)

	FYMar2023 Full-Year Rsults	FYMar2024 Full-Year Forecast	Changes	
Revenue	339.9	350.0	+10.1	(+3.0%)
Operating Profit	29.7	32.5	+2.8	(+9.5%)
(Operating Margin)	(8.7%)	(9.3%)	(+0.6pt)	
Profit attributable to Owners of Parent	20.2	22.0	+1.8	(+8.9%)
Adjusted Operating Profit*	29.4	32.0	+2.6	(+8.9%)
(Adjusted Operating Margin)	(8.6%)	(9.1%)	(+0.5pt)	

^{*}Adjusted operating profit is the result obtained after deducting SG&A expenses and cost of sales from revenue.





Names of companies or products herein described are trademarks or registered trademarks of their respective organizations.

(Note)

Forecasts in this document rely on judgments and assumptions based on information available at present. Actual results may differ from the forecasts due to changes in risks, uncertainties, economy and other factors. Thus, the certainty of these forecast is not guaranteed by our Group. Also, the information is subject to change without prior notice in future. Information in this document is intended to provide further understanding of the Company Group and is not intended to solicit investment. This Company shall not be held responsible for any damages whatsoever incurred as a result of utilizing the information provided in this document.